# INCA SMART SS INSERT RANGE HOOD



VERSATILE BUILT IN VENT HOOD. The <u>new and improved Inca Smart</u> power pack is perfect for the homeowner who wants a built in range hood that fits into most cabinets and most budgets. This restyled Inca Smart Stainless is now available in 240, 400, 600 CFM with LED lighting!



# AVAILABLE MODELS

Model #	Size / Color	Motor Class (CFM)	Sound Levels (sones)
INSP28SS240	28 Stainless Steel	240 CFM	0.8 - 3.5
INSP28SS400	28 Stainless Steel	400 CFM	3.0 - 6.0
INSP28SS600	28 Stainless Steel	600 CFM	3.5 - 7.5

# **KEY FEATURES**



Updated Electronic Push Buttons Backlit electronic controls with a LED light to indicate the current speed. The indicator lights changes colors to indicate the new speed / function



LED Lighting 4 (W) LED energy efficient bulbs offer a warmer light for your cooking surface.



Easy Snap Mounting Clips Installation made easy with built-in adjustable clips that tighten onto the sides of the cabinet floor

# INCA SMARTSS INSERT RANGE HOOD 5 FABER

# **SPECIFICATIONS**

cut out dimensions	26 5/8" w x 10 1/4" d	
	203/0 W × 10 1/4 0	
body width   depth	27 5/8" w X 11 1/4" d	
height inside cabinet	7 1/16" (2855240) / 12 3/4" (2855400/600)	
mounting height from cooking surface	24" - 30"	
convertible to ductless	yes - FILTER4 - (SS240) FILTER1 / FILTER1LL (SS400/SS600)	
controls	4 speed electronic push w/multi-colored LED	
lighting	2 X 4 (w) LED - 1 Level	
ducting top	5" round (SS240) / 6" round (SS400 & 600)	
grease filters	dishwasher safe mesh	
built in mounting hardware	yes - easy snap mounting clips	
10 minute intensive speed	yes	
power cord included	yes- wirebox optional (SS400/SS600)	

# PERFORMANCE

MODEL	1	2	3	4
INSP28SS240	65	130	195	240
INSP28SS400	150	250	350	390
INSP28SS600	150	295	395	560

## Inca Smart SS 240 Accessories

#### **# FILTER4 -Charcoal Filter Kit**

High quality charcoal filter for use when recirculating the air back into the kitchen. Filters out odd should be replaced every Some ductwork is require the unit out of the cabine

# LINE3OST / LINE36ST -Stainless Steel Liner 30 & **36**" Create a perfectly sealed,

non-combustible 4" tall perimeter to "line" the wood below the Inca justable from E PAGE 3 FOR

### Inca Smart SS 400/600 Accessories

#### # FILTER1 -**Charcoal Filter Kit**

months

**Filter Kit** 

# FILTER1LL -

last up to 4 years.

Rev :1/20

Long Lasting Charcoal

New washable charcoal filter

up to 8 times. For use when

can be recharged and washed

recirculating the air back into the

kitchen. Filters out odor and can

**Fixed Wiring Box** High quality charcoal filter for use Replace the power cord with a

**# WIREBOX -**

when recirculating the air back hard wired box to power the range into the kitchen. Filters out odor hood. and should be replaced every 6

> # LINE30ST / LINE36ST -**Stainless Steel Liner 30 &** 36" Create a perfectly sealed, non-combustible 4" tall perimeter

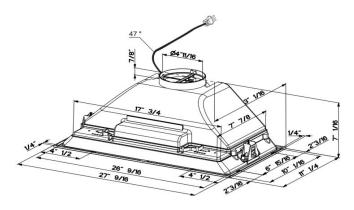
> to "line" the wood below the Inca Smart. Depth adjustable from 16" - 17 7/8". SEE PAGE 3 FOR **MORE INFO**

DIMENSIONS

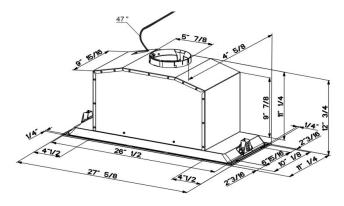
MATTERS

AIR

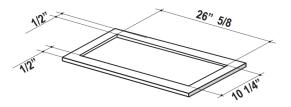
# **INSP28SS240**



INSP28SS400 / 600



# CUT OUT (ALL MODELS)



WARNING! Product specifications are subject to change without notification. Consult the installation instructions before you begin installing this range hood. \* Check local make up air codes for auidelines.



2 Cabot Road Hudson, MA 01749 • TEL: (508) 358-5353 • E-Mail: info@faberonline.com www.faberonline.com Made in Italy

2020

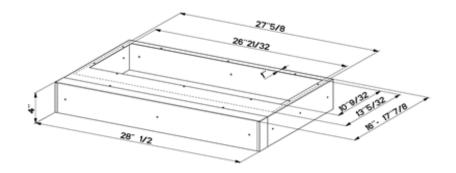
et.	MC	DRE	INF	0	
ed to exhaust					
6 months.	Sm	art.	Dept	h ac	ł
lor and			the		



Liners are stainless steel kits that are optional for cabinet insert hoods. They create a metal 4" tall perimeter to "line" the wood below the range hood with metal. They create a more finished look and move the range hood up 4" creating additional capture area. In some cases, a liner may be required by local code if the cabinet starts at below 30" off the stove (check local building codes). All liners are adjustable in depth with a telescoping frame.

AIR MATTERS

## LINE30ST - USE WITH INSP28 ONLY FOR 30" WIDE CABINETS



LINE36ST - USE WITH INSP28 ONLY FOR 36" WIDE CABINETS

