

24" Freestanding Electric Range

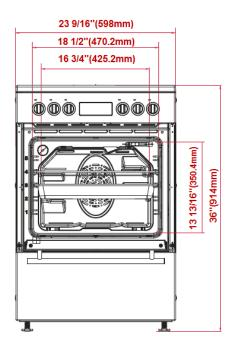
SLER24410SS

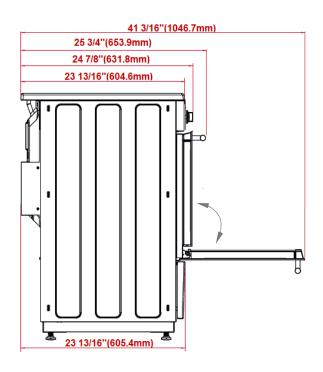


KEY FEATURES

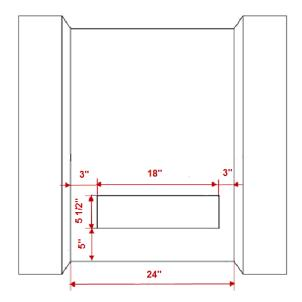
- 4 Electric Cooking Zones
- Residual Heater Indicator
- 2.51 cu. ft. Oven Capacity
- Programmable Timer
- Pull Out Storage Drawer
- 2 Wire Oven Racks
- Interior Lighting

GENERAL	
Туре	Freestanding
Size	24"
Finish	Stainless Steel
Side Walls	Black
Control Type	Electronic Touch Control Timer
FUNCTIONS	
Cooking Functions	8
Bottom Heater	Yes
Broil	Electric
True European Convection	Yes
SPECIAL FEATURES	
Cooling Fan	Yes
Cavity Enameling Color	Black
Interior Oven Lights	1 x Round Light (Rear)
Adjustable Feet	Yes
Anti-Tip (Tilting) Bracket	Yes
Bottom Compartment	Storage Drawer
Fuel Type	Electric
OVEN DOOR	
Oven Glass Window	Full Glass
Door Cooling System	3 Pane Heat-Resistant Glass (Fixed)
ACCESSORIES/ OVEN CAVITY	
Rack Positions	5 Levels
Net Capacity cu. ft.	2.51 cu. ft.
Chromed Racks	2
Backguard	Optional
LPG Conversion Kit	Yes
	COOKTOP
Zone Configuration	4 Vitroceramic
Front Left	5/8" - 750/2,200 W Dual
Rear Left	6" - 1,500 W
Front Right	6" - 1,200 W
Rear Right	7" - 1,800 W
Residual Heat Indicators	Yes
POWER/RATINGS	
KW/Amps rating	220-240 V; 60 Hz
	DIMENSIONS
Required cutout dim (H x W x D)	36" x 25" x 25"
Product dim (H x W x D)	35 ⁷ / ₁₆ " x 23 ⁵ / ₈ " x 23 ⁵ / ₈ " (90 x 60 x 60 cm)
Product Weight	167.33 lbs. (76 kg)
Packed HxWxD	40 ³ / ₈ " x 26" x 27 ⁹ / ₁₆ " (102.5 x 66 x 70 cm)
Packed Weight	176.37 lbs. (75.9 kg)






Cabinet



Required minimum air gap clearances: 1/4" sides



Island trim: standard comes with the range un-attached. 4" High Stainless Splash Back (optional)

NOTE TO THE INSTALLER: All height, width, and depth dimensions are shown in inches (as well as metric). Beko U.S., Inc. reserves the absolute and unrestricted right to change product materials and specifications, at any time, without notice. Please visit our website, www.BekoAppliances.com, or call 888.352.2356 to verify the latest specifications with final dimensional data and other details prior to installation and making a cutout. Applicable product limited warranty information may be found in accompanying product materials, or you may contact your account manager for further details. Proper installation is the responsibility of the installer. Product failure due to improper installation is not covered under the Limited Warranty.

