

30" Gas Cooktop

NA30N9755TM

Available Colors

Fingerprint Resistant Matte Black Stainless Steel (shown) Stainless Steel



Sleek, smooth beveled front control design with edge-to-edge matte finish cast iron grates.

22K Dual-Power burner provides two independent heating burners offering intense heat and precise control to quickly boil water or slowly melt chocolate without scorching.

Bluetooth® connectivity automatically starts the hood* when the cooktop turns on.

*With compatible Samsung ventilation hood.



22K Dual-Power Burner



Bluetooth® Connectivity

Features

- Cast Iron Griddle
- Wok Grate
- Easy-to-Reach, Front Linear Controls
- Powerful Cooktop with 5 Burners
- Right Front: 13K BTU
- Left Front: 9.5K BTU
- Right Rear: 5K BTU
- Left Rear: 9.5K BTU
- Center: 22K BTU (Dual Brass)

- Cast Iron 3-Piece Grates
- Cooktop On/Off Monitoring
- Sealed Burners
- LP Conversion Kit
- Can be installed over a single oven
- ADA Compliant



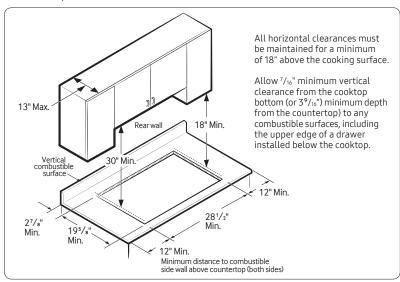


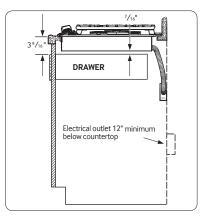
30" Gas Cooktop

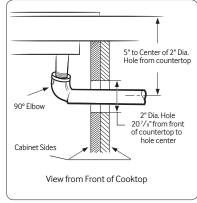
NA30N9755TM

Installation Requirements

Countertop cut-out and minimum clearance dimensions:







Total Power (BTU)

Power Source

120V / 60 Hz / 1A

Gas Cooktop (BTU)

- Right Front: 13K
- Left Front: 9.5K
- Right Rear: 5K Simmer
- Left Rear: 9.5K
- Center: 22K (Dual Brass)

Warranty

One (1) Year All Parts and Labor

Product Dimensions & Weight (WxHxD)

Outside (Max) Cooktop Dimensions: 30" x 5⁴¹/₇₂" x 22¹/₃"

Cooktop Cut-Out Dimensions:

 $28^{1}/_{2}$ " $\times 3^{1}/_{8}$ " $\times 19^{5}/_{8}$ "

Weight: 76.3 lbs. (75.8 lbs. Stainless Steel)

Shipping Dimensions & Weight (WxHxD) Dimensions: $34^{11}/_{16}$ " x $10^{5}/_{8}$ " x $25^{5}/_{8}$ "

Weight: 84.9 lbs. (84.0 lbs. Stainless Steel)

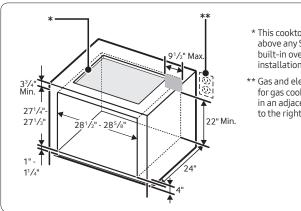
Color	Model #	UPC Code
Stainless Steel	NA30N9755TS	887276281728

Fingerprint Resistant

Matte Black

Stainless Steel NA30N9755TM 887276281711

Installing Over a Single Oven



- * This cooktop can be installed above any Samsung single built-in oven. Refer to installation manual of oven.
- ** Gas and electrical connections for gas cooktop must be located in an adjacent accessible location to the right.

Cooktop Dimensions

