

French Door, 36" Built-In Refrigerator

21.3 cu. ft. Capacity

BRF365200

Available Colors*

Stainless Steel (shown)

Matte Black Stainless Steel

Panel Ready

*Refrigerator comes panel ready. Stainless Steel and Matte Black Stainless Steel require additional purchase of accessory kit.



Integrated flush mount, counter height, panel ready design, seamlessly blends in with cabinetry, and aligns perfectly with countertops.

Wi-Fi enabled, with remote view cameras. Allows you to view what's inside your refrigerator directly from your mobile device.

Twin Cooling Plus® maintains high levels of refrigerator humidity to keep fruits and vegetables fresher longer, as well as dry freezer conditions to minimize freezer burn.



Chef Pantry Drawer

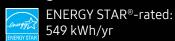


Remote View Camera

Features

- Framed LED Lighting
- Twin Cooling Plus®
- Precise Chef Cooling
- 21.3 cu. ft. Capacity
- ENERGY STAR® Compliant
- Metal Cooling
- Deodorizing Filter
- Tempered Glass Spill-Proof Shelves
- Ice Maker
- Wi-Fi Embedded
- Electronic Touch Controls
- Humidity-Controlled Crispers
- Internal Filtered Water Dispenser
- Child Lock
- Sabbath Mode
- Door Alarm
- Samsung Genuine Water Filter with Indicator

Rating

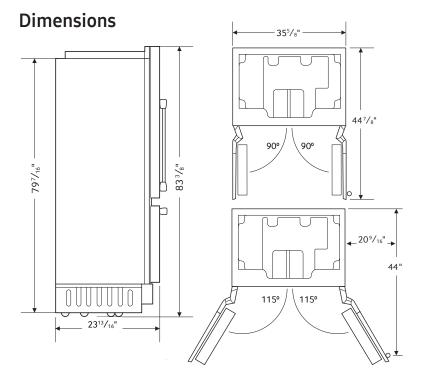




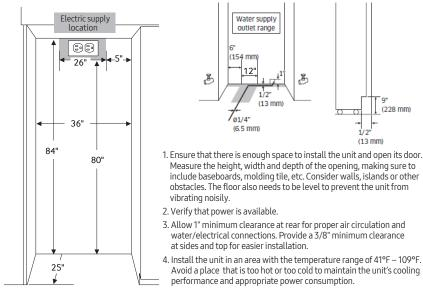
French Door, 36" Built-In Refrigerator

21.3 cu. ft. Capacity

BRF365200



Installation Specifications



Please note: The following dimension and cutout information is for planning purposes only. For complete installation details, consult manual packed with product, or download manual online at samsung.com.

Total Capacity: 21.3 cu. ft.

Refrigerator: 14.5 cu. ft.

- Ice Maker
- Chef Pantry with Temperature Controls:
 - Cheese (37° F)
 - Cold Drinks (33° F)
 - Meat (29° F)
- 2 Humidity-Controlled Crispers with Soft Close Doors
- 4 Tempered Glass Spill-Proof Shelves
- Precise Chef Cooling
- Framed LED Lighting
- Metal Cooling

Freezer: 6.8 cu. ft.

- 2 Freezer Drawers with Soft Close Doors
- Metal Cooling
- LED Lighting
- Precise Chef Cooling

Accessories

• Water Filter: HAF-QIN/EXP

Warrantv

Two (2) Years Parts and Labor on Refrigerator

Five (5) Years Parts and Labor on

Sealed Refrigeration System Only*

Ten (10) Years Parts and Five (5) Years

Labor on Digital Inverter Compressor

*Compressor, evaporator, condenser, drier and connecting tubing.

Product Dimensions & Weight

Dimensions (WxHxD with hinges, handles and doors):

35³/₄" x 83³/₈" x 25"

Dimensions (WxHxD without hinges and door):

 $35^{3}/_{4}$ " x $79^{7}/_{16}$ " x $22^{1}/_{4}$ "

Dimensions (WxHxD with hinge and door, no handle):

 $35^{3}/_{4}$ " x $83^{3}/_{8}$ " x $23^{13}/_{16}$ "

Weight: 518 lbs.

(228 mm)

Shipping Dimensions & Weight (WxHxD)

Dimensions: $41^{7}/_{8}$ " x $87^{15}/_{16}$ " x $30^{9}/_{16}$ "

Shipping Weight: 613 lbs.

Color*	Model #	UPC Code
Stainless Steel	RAF36ACAAS4	887276192406
Matte Black		
Stainless Steel	RAF36ACAAMS	887276240114
Panel Ready	BRF365200AP	887276240107

^{*}Refrigerator comes panel ready. For Stainless Steel or Matte Black Stainless Steel, additional purchase of accessory kit required.

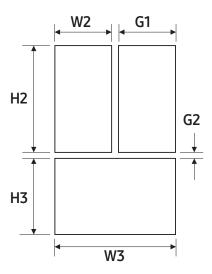


French Door, 36" Built-In Refrigerator

21.3 cu. ft. Capacity

BRF365200

Custom Panel Specfications



Do not exceed the max load that the custom panel can endure. Before crafting the panel, check the strength of the panel's material and the load of attachments to the panel.

NOTE: Standard Custom Panel thickness is $^{3}/_{4}$ " (19 mm).

Custom Panel Specifications		
Callout	36"	
W1	_	
W2	17³/₄" (450 mm)	
W3	35³/₄" (908 mm)	
H1	_	
H2	49³/ ₁₆ " (1249 mm)	
Н3	30°/ ₁₆ " (776 mm)	
G1	⁵ / ₁₆ " (8 mm)	
G2	³ / ₁₆ " (4 mm)	
Panel Thickness	³ / ₄ " (19 mm)	

	36"
Custom Panel Maximum Weight	Fridge: 55.0 lb (25 kg)
	Freezer: 22.0 lb (10 kg)